

Unit Testing Scenario: 001



Process: Fiori for G/L Account Line Items App

Test Cycle: 001

Presented To



For the Project

SAP Fiori Implementation

Ву



43/A, Road No. 12, M.L.A. Colony, Banjara Hills, Hyderabad – 500034, INDIA Tel: +91 40 4455 9999, Fax: +91 40 4455 9900, Website: www.vcentric.com



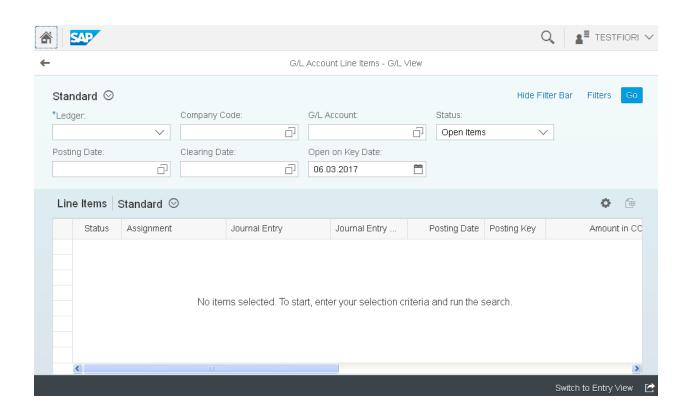
Unit Testing Scenario: 001



This document contains SAP Fiori for G/L Account Line Items with Unit Test Cases.



Click on the G/L Account Line Items app.

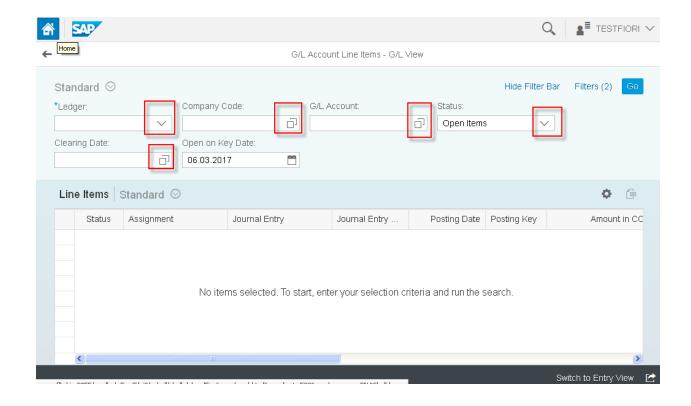




Unit Testing Scenario: 001



We can use different Search Helps and Drop Down for Quick Help.

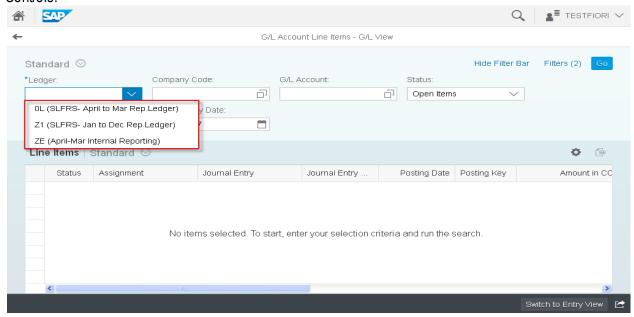




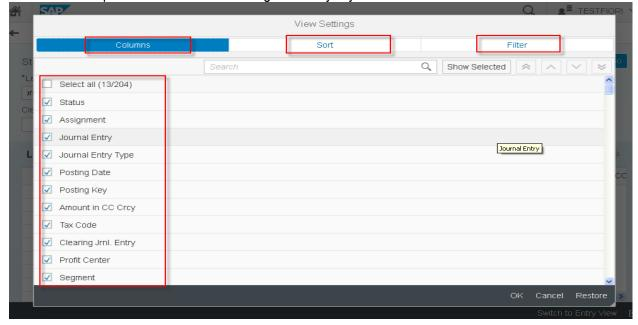
Unit Testing Scenario: 001



Click on Ledger Drop-Down Control and select the required record. Similarly, do it for other Controls.



On the Smart Table header, you have Setting options. If you click on Settings Icon, you will get advance Filter Operation which Reflect changes directly in your Table structure.

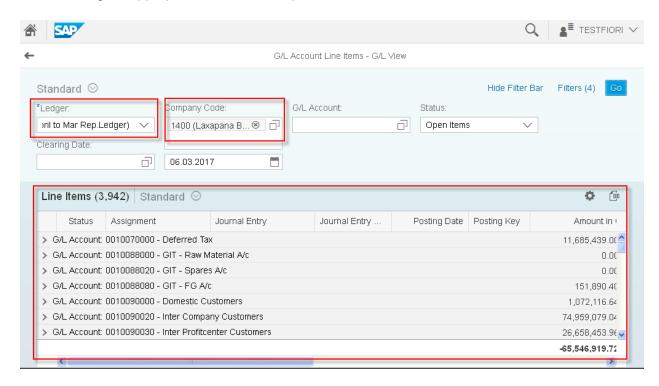




Unit Testing Scenario: 001



After Selecting the Appropriate records the Output data is visible in the Table.



You can use of this app to make sure that the financial data and statements are correct. You can use various search and sorting functions to select and display orders and view their status.